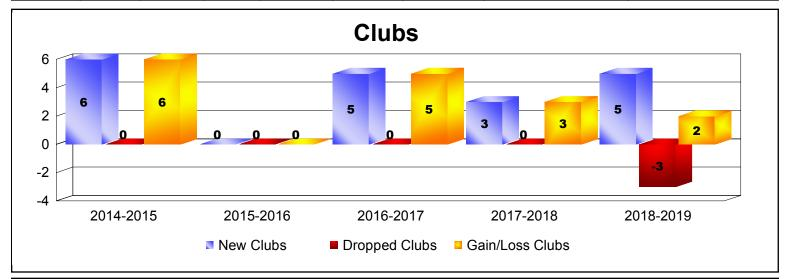
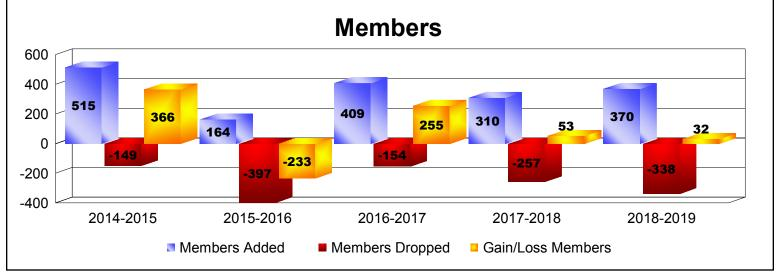
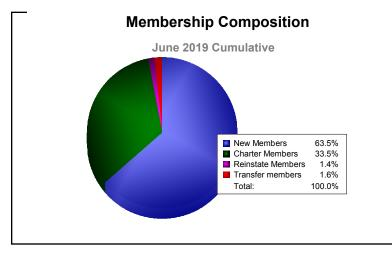
District 316 B

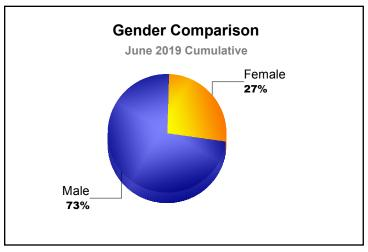
As of June 2019 Cumulative

Year	New Clubs	Dropped Clubs	Gain/ Loss Clubs	New Members	Charter Members	Reinstate Members	Transfer Members	Total Member Added	Total Members Dropped	Gain/ Loss Members
2014-2015	6	0	6	321	174	16	4	515	-149	366
2015-2016	0	0	0	159	0	3	2	164	-397	-233
2016-2017	5	0	5	293	111	5	0	409	-154	255
2017-2018	3	0	3	230	66	13	1	310	-257	53
2018-2019	5	-3	2	235	124	5	6	370	-338	32
Average	4	-1	3	248	95	8	3	354	-259	95









MBR0065 Page 1 of 1 10/3/2019 3:10:41PM